# **ASU**CONNECTOR

### Board-to-wire/ Angle type



#### **■**Features

#### High Reliability

Terminal structure for automotive equipments.

This small connector enables the retention force of more than 98N with unique reinforcement tabs structure.

### Supports high-speed data transmission

Transmission speed: up to 2 Gbps

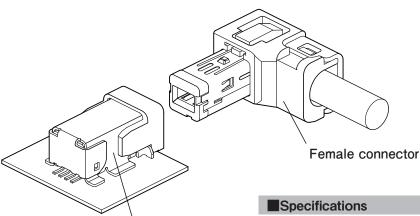
### Compact Design

Connector width: 10.7mm/ Height: 7.7mm

### Noise Performance

Excellent performance by metal shell shielding structure.

ASU is a compact, high-speed transmission connector ideal for in-vehicle equipment such as Electronic Toll Collection Systems (ETC), navigation systems and Human Machine Interface (HMI). Designed for SMT termination.



Male connector

- ●Current rating: 1 A AC, DC (AWG #28)
- ●Voltage rating: 30 V AC, DC
- ●Temperature range: -40°C to +105°C

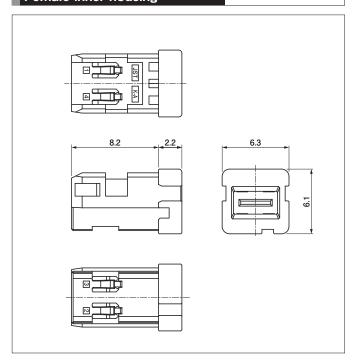
(including temperature rise in applying

electrical current)

- •Applicable wire: Inner conductor / AWG #28 to AWG #26 Sheath / φ4 mm
- \* Contact JST for detail about applicable wire.
- •Transmission speed: up to 2 Gbps
- ●Circuits: 4-circuit
- •Keying features: 3 kinds of keying features
  - \* Only two kinds of keying features is under mass production.
- ●PC board mounting direction: Side entry (SMT)
- \* Compliant with ELV/RoHS2.
- \* Contact JST for details.

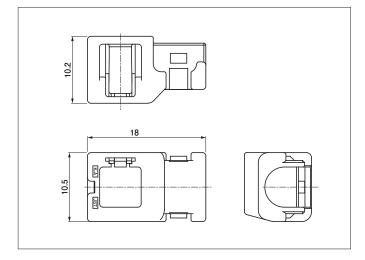
## **ASU** CONNECTOR

### Female inner housing



Circuits Model No. Q'ty/box Housing Co				
4 ASU-PHN4-K 500 Black				
Material and Finish				
Thermoplastic resin				

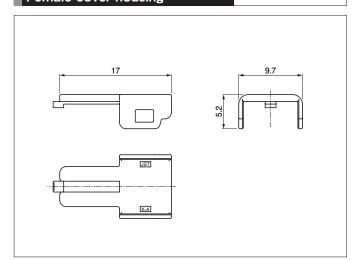
### Female outer housing



Model No.	Q'ty/box	Housing Color	
ASU-PHGR4-K	400	Black	
Material and Finish			

Thermoplastic resin

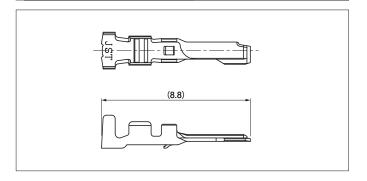
### Female cover housing



Model No.	Q'ty/box	Housing Color	
ASU-PCHS4-K 1,500 Black			
Material and Finish			
Thermoplastic resin			

### **ASU** CONNECTOR

### Female contact

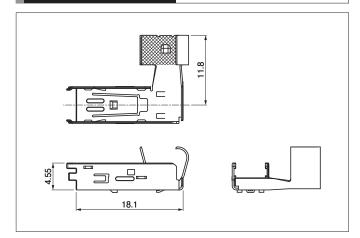


Model No. Conductor Insulation O.D. Q'ty/reel (mm²) (mm) Q'ty/reel (mm)		Applicable wire range		
SASU-002GD-P0.15 0.08 to 0.13 0.8 to 1.0 10.000	Model No.			Q'ty/reel
57.65 05262 1 0115   0100 to 0115   010 to 115   10,000	SASU-002GD-P0.15	0.08 to 0.13	0.8 to 1.0	10,000

Material and Finish

Copper alloy, nickel-undercoated, Contact mating area/ gold-plated Barrel/ tin-plated

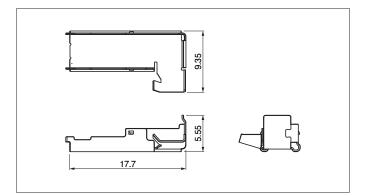
### Female shell



Model No. Q'ty/reel			
ASU-PSR4-3RPT-1 1,000			
Material and Finish			

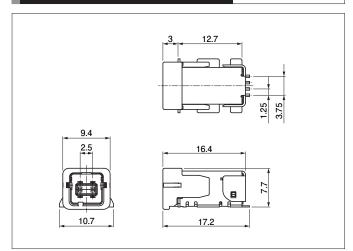
Copper alloy, tin-plated

### Female cover shell



Model No. Q'ty/reel			
ASU-PCSR4-3RPT-1 2,500			
Material and Finish			
Copper alloy, tin-plated			

### Male connector



Circuits	Model No.	Q'ty/reel
4	ASU-4RASM-12T1-K1-TR	500

### Material and Finish

Male inner housing: Heat resisting resin, Black Male outer housing: Heat resisting resin, Black Male contact: Copper alloy, nickel-undercoated

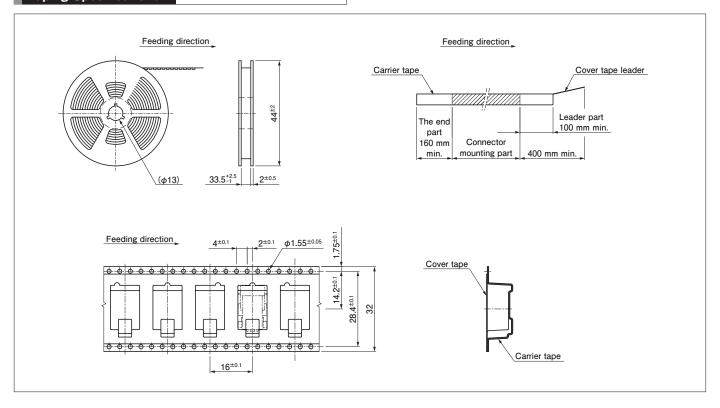
Contact mating area/ gold-plated Solder tail/ tin-plated

Male shell: Copper alloy, copper-undercoated, tin-plated

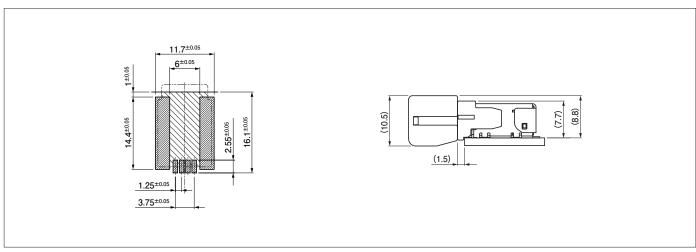
Note: This product displays (LF)(SN) on a label.

### **ASU** CONNECTOR

### **Taping Specifications**



### PC board layout, Assembly layout



Note: 1. Tolerances are non-cumulative:  $\pm 0.05$  mm for all centers.

2. The dimentions above should serve as guideline. Contact JST for details.

### Crimping machine, Applicator

Strip terminal	Crimping	Crimp applicator MKS-L	
Strip terminal	machine	Dies	Crimp applicator with dies
SASU-002GD-P0.15	AP-K2N	MK/SASU-002-015	APLMK SASU-002-015

Note: When crimping operation is conducted using an applicator and die set other than the above, JST cannot guarantee the performance of the terminal.

Jig	
Jig	Hand crimp tool
Shell crimping jig	H2-CP-ASU-B

Hand press

HPD-M2A