JRECONNECTOR

High Speed Transmission Wire to Wire/Wire to Board



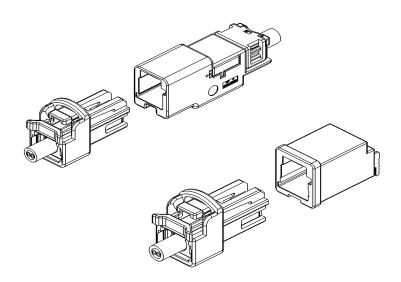
Fully compatible and designed based on requirements from the Open Alliance TC9 (1000BASE-T1)

■ Features

Transmission Speed

Applicable to Max 1Gbps(1000BASE-T1) by using UTP wire cable

- Adopted a Preset Structure with Retainer and CPA Built into the Housing
- ●(Optional) Connector Position Assurance, CPA
- ●Through Hole Reflow
- ●Support to 6 Key Codes



■ Specifications

●Current rating : 3A max.(0.13~0.22sq)

Withstanding voltage : 1000 VAC /minute

●Temperature range : -40°C to +105°C

(including temperature rise in applying

electrical current)

• Insulation resistance : 100 M Ω min.

●Applicable wire : UTP wire cable

*Contact JST for details.

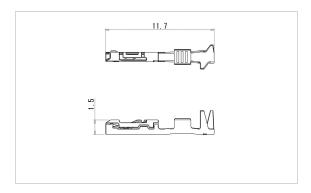
●Transmission Speed : 100Mbps~1Gbps

ullet Characteristic impedance : 100Ω

*Compliant with ELV/RoHS2.

*Contact JST for details.

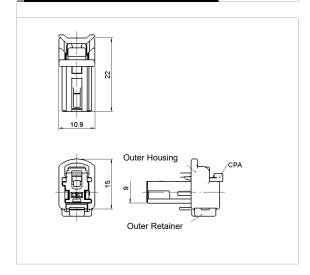
Female Terminal



Model No.	Applicable wire range		
	Conductor (mm²)	Insulation O.D. (mm)	Q'ty/reel
SWMC-A011T-0.5	0.22	1.0~1.4	10,000
Material and Finish			

Copper alloy, tin-plated

Female Outer Connector

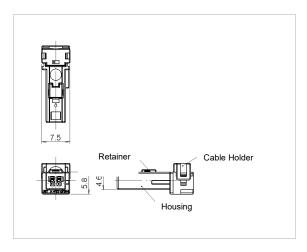


Circuits	Model No.	Housing Color	Q'ty/box
2	JREROB-02-1A-K	Black	* ①
Material			

: Glass-filled PA : Glass-filled PBT (Yellow) : Glass-filled PBT (Red) Housing Outer Retainer CPA

※① Contact JST for details.

Female Inner Connector



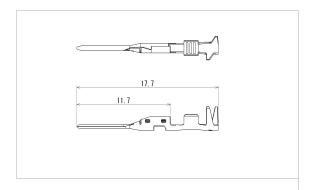
Circuits	Model No.	Housing Color	Q'ty/box
2	JRERIB-02-1A-K	Black	* ①
Material			

Housing : Glass-filled PA
Retainer : Glass-filled PBT (Natural)
Cable Holder : Glass-filled PA (Pink)

※① Contact JST for details.

JRE CONNECTOR

Male Terminal

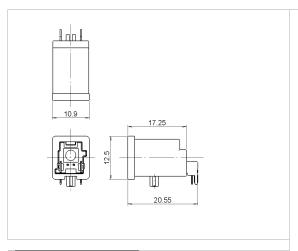


Model No.	Applicable	Applicable wire range	
	Conductor (mm²)	Insulation O.D. (mm)	Q'ty/reel
SWMCW-A011T-0.5	0.22	1.0~1.4	10,000
Material and Finish			

Copper alloy, tin-plated

※① Contact JST for details.

Male Connector

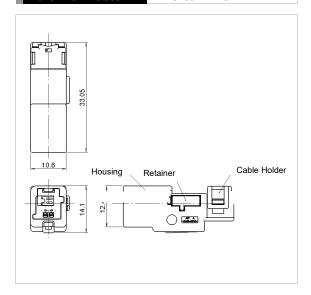


Circuits	Model No.	Housing Color	Q'ty/box
2	SM02B-JREKS-1A	Black	* 1
Material and Finish			

Housing : Glass-filled PA
Male Terminal : Copper alloy, tin-plated
Tab : Copper alloy, tin-plated

*① Contact JST for details.

Male Connector Wire-to-Wire



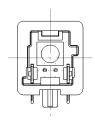
Circuits	Model No.	Housing Color	Q'ty/box
2	JREPB-02-1A-K	Black	* ①
Material			

Housing : Glass-filled PA
Retainer : Glass-filled PBT (Yellow)
Cable Holder : Glass-filled PA (Pink)

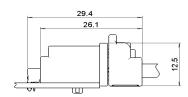
※① Contact JST for details.

PC board layout (Viewed from component side), Assembly layout

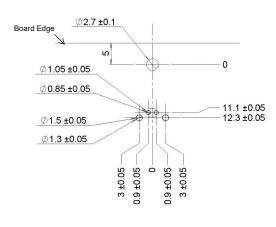
Side Entry Type



Assembly layout



PC board layout



Crimping machine, Applicator

Strip terminal	Crimping machine	Crimp applicator MKS-L
SWMC-A011T-0.5	AP-K2N	MKS-L-JRE-2WM
SWMCW-A011T-0.5	AP-NZN	IVING-L-JRE-ZVVIVI

Note: 1. Contact JST for details.

^{2.} When crimping operation is conducted using an applicator and die set other than the above, JST cannot guarantee the performance of the terminal.