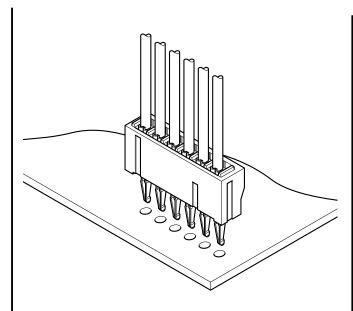


SZN CONNECTOR

1.5 mm pitch/Board-in crimp style connectors



This low-profile, board-in connector, with a mounting height of only 4.25 mm and a thickness of 2.4 mm, is soldered directly onto printed circuit boards. The solder tail of the contact is resilient for easy assembly. The housing lances facilitate insertion of contacts.

- Slim, low-profile design
- Housing lances
- · Easy mounting onto printed circuit boards
- Rugged contact construction

Standards

Recognized E60389
C: Certified LR20812

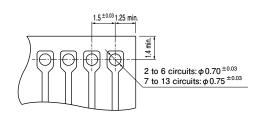
Specifications

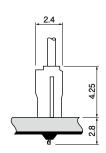
- Current rating: 0.7 A AC/DC (AWG #26)
- · Voltage rating: 50 V AC/DC
- Temperature range: -25°C to +85°C

(including temperature rise in applying electrical current)

- Insulation resistance: 500 M Ω min.
- Withstanding voltage: 500 VAC/minute
- · Applicable wire: AWG #30 to #26
- Applicable PC board thickness: 0.6 to 1.2 mm
- * In using the products, refer to "Handling Precautions for Terminals and Connectors" described on our website (Technical documents of Product information page).
- * RoHS2 compliance
- * Dimensional unit: mm
- * Contact JST for details.

PC board layout and Assembly layout

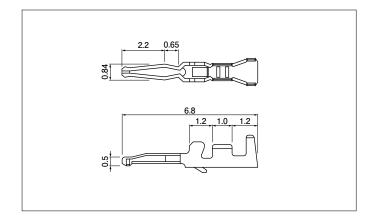




- Note: 1. The above figure is the figure viewed from soldering side.
 - 2. Tolerances are non-cumulative: \pm 0.03 mm for all centers.
 - 3. Hole dimensions differ according to the type of PC board and piercing method. The dimensions above should serve as a guideline. Contact JST for details.

SZN CONNECTOR

Contact



Model No.	Applicable wire		Insulation O.D. (mm)	O'tu/roal
	mm²	AWG #	insulation O.D. (mm)	Q ty/reer
SZN-002T-P0.7K	0.08 to 0.13	28 to 26	0.8 to 1.1	14,000
SZN-003T-P0.7K	0.05 to 0.08	30 to 28	0.7 to 0.9	15,000

Material and Finish

Phosphor bronze, tin-plated (reflow treatment)

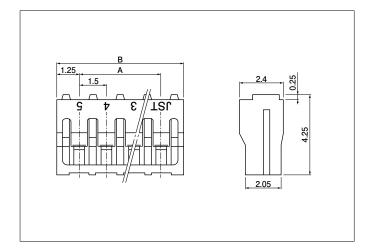
RoHS2 compliance

Note: Contact JST for brass products.

Contact	Crimping machine	Applicator			
		Crimp applicator	Dies	Crimp applicator with dies	
SZN-002T-P0.7K	AP-K2N	MKS-L	MK/SZN-002-07	APLMK SZN002-07	
SZN-003T-P0.7K			MK/SZN-003-07	APLMK SZN003-07	

Note: Contact JST for fully automatic crimping applicator.

Housing



No. of circuits	Model No.	Dimensions (mm)		O'+ - /h
		Α	В	Q'ty/bag
2	2P-SZN	1.5	4.0	1,000
3	3P-SZN	3.0	5.5	1,000
4	4P-SZN	4.5	7.0	1,000
5	5P-SZN	6.0	8.5	1,000
6	6P-SZN	7.5	10.0	1,000
7	7P-SZN	9.0	11.5	1,000
8	8P-SZN	10.5	13.0	1,000
9	9P-SZN	12.0	14.5	1,000
10	10P-SZN	13.5	16.0	1,000
11	11P-SZN	15.0	17.5	1,000
12	12P-SZN	16.5	19.0	1,000
13	13P-SZN	18.0	20.5	1,000

Material and Finish
PA 66, UL94V-0, natural (white)

RoHS2 compliance

Model number allocation

