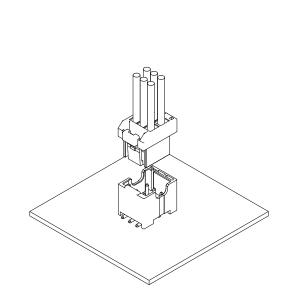


# **BSS** connector

3.0 mm pitch / Board-to-Wire connectors / Crimp style and Mating style



This is a 3.0 mm pitch SMT connector for secondary power supply with current carrying capacity of 7 A using AWG #18.

- Dual-row
- Space for suction is ensured on the top side of the connector for the pick and place machine nozzle without the need for suction tape.
- Two types of keying available (Type A and Type B) for both 4 and 6 circuits.
- Inertial lock mechanism

## Specifications

- Current rating: 7 A AC/DC (See the table below)
- Voltage rating: 250 V AC/DC
- Temperature range: -25°C to +85°C (Including temperature rise in applying electrical current)
- Contact resistance: Initial value/10 m $\Omega$  max. After environmental tests/30 m $\Omega$  max.
- Insulation resistance: 1,000  $M\Omega\,$  min.
- Withstanding voltage: There shall be no breakdown or flashover while applying 1500 VAC for one minute.
- Applicable wire range: AWG #22 to AWG #18
- \*\* Please refer to the "Handling Precautions for Terminals and Connectors" on our website (listed in the "Technical Documents" column on the Product Information page) before use.
- % RoHS2 compliance
- ※ Dimensional unit: mm
- \* Contact JST for details.

### Standard

For flame retardant grade of resin material used, please refer to the "List of Registered Overseas Standards" on our website (listed in the "Technical Documents" column on the Product Information page).

% The general specifications mentioned above are defined in the product specifications for this series. Please note that registered standards may differ.

#### Table below

Note: Do not branch in parallel current which exceeds the rated current. If branched in parallel, current imbalance or other problems may occur. If it is absolutely necessary to branch such a large current in parallel, design the circuits without causing any imbalance and provide extra margin for each circuit.

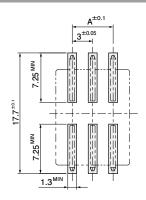
The rated current varies depending on the number of circuits in the housing and the wire to be crimped. The current rating for each housing and wire is as follows:

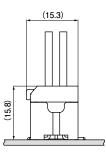
Current unit: A

No. of	Wire size (AWG)			
circuits	#18	#20	#22	
4	7	6	4	
6	7	6	4	
8	6	5	4	
10	6	4	4	

# **BSS CONNECTOR**

### PC board layout





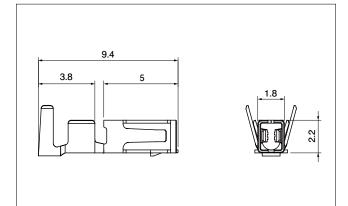
Recommended PC board layout

 Note: 1) The PC board layout figure shown is viewed from the connector mounting surface.
2) Tolerance for the PCB pattern pitch shall be ± 0.05 and shall not accumulate. The above dimensions are reference values. Please contact JST for details.

### List of product combinations

Resin	Housing	Natural	Yellow	
colors	Header	Natural	Lemon yellow	
/	Keying pattern	А	В	
	Socket			
	Header			
Housing No.		BSSP-()V-S-A	BSSP-()V-Y-B	
Header No.		BM()B-BSSWS-A-TB	BM()B-BSSLS-B-TB	

### Contact

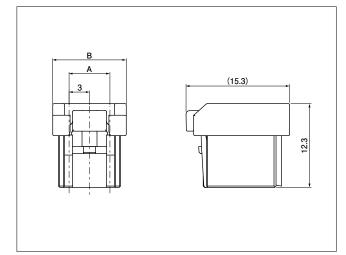


Model No.	Applicable wire range			Q'ty/	
Model No.	Conductor size AWG (mm <sup>2</sup> ) Insulation 0.1		Insulation O.D. (mm)	reel	
SBSS-21T-M0.7	#22 to #18 (0.3	33 to 0.83)	1.5 to 2.1	5,500	
Material and Surface finish, etc.					
Copper alloy, tin-plated					
Contact	Crimping machine	Applicator	Crimp applicator with dies		
SBSS-21T-M0.7	AP-K2N	MKS-L	APLMK SBSS21-07		
Note: Contact JST for fully automatic crimping applicator.					

Note: Contact JST for fully automatic crimping application

# **BSS CONNECTOR**

### Housing



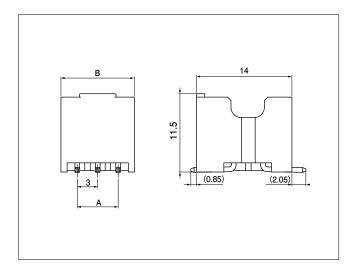
No. of circuits Keying	Koving	Model No.	Dimensions (mm)		Q'ty/
	Keying		Α	В	bag
4	Α	BSSP-04V-S-A	3.0	7.8	1,000
4	В	BSSP-04V-Y-B	3.0	7.8	1,000
6	Α	BSSP-06V-S-A	6.0	10.8	700
6	В	BSSP-06V-Y-B	6.0	10.8	700
8	Α	BSSP-08V-S-A	9.0	13.8	500
10	Α	BSSP-10V-S-A	12.0	16.8	400

Material and Surface finish, etc.

Thermoplastic resin, natural, yellow

\*\* For flame retardant grade of resin material used, please refer to the "List of Registered Overseas Standards" on our website (listed in the "Technical Documents" column on the Product Information page).

Header



No. of circuits Keying	Koving	Model No.	Dimensions (mm)		Q'ty/ reel
	Model No.	Α	В		
4	Α	BM04B-BSSWS-A	3.0	7.8	300
4	В	BM04B-BSSLS-B	3.0	7.8	300
6	Α	BM06B-BSSWS-A	6.0	10.8	300
6	В	BM06B-BSSLS-B	6.0	10.8	300
8	Α	BM08B-BSSWS-A	9.0	13.8	300
10	Α	BM10B-BSSWS-A	12.0	16.8	300
Material and Surface finish etc					

Material and Surface finish, etc

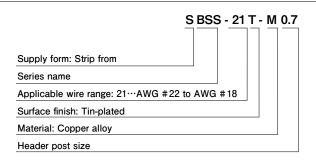
Post : Copper alloy, copper-undercoated, tin-plated Header : Heat resisting resin, natural, lemon yellow

\*\* For flame retardant grade of resin material used, please refer to the "List of Registered Overseas Standards" on our website (listed in the "Technical Documents" column on the Product Information page).

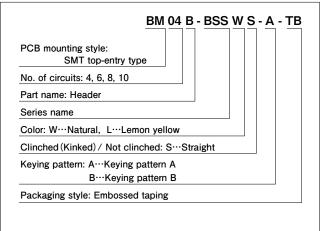
# **BSS CONNECTOR**

### Model number allocation

#### Contact



#### Header



#### Housing

