
SBO2CONNECTOR

Board-to-board



This contact can be placed anywhere on a PCB. This makes it flexible to connect with other male components with different pitches and different numbers of pins.

The receptable is designed inside the PCB thickness. This makes is possible to have reflow processes on both sides if the PCB without damaging the SBO contact.

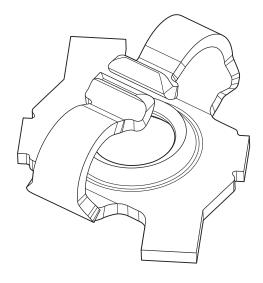


•Surface Mounting Type Connector for Automotive.

Low profile

Connector is completely inside thickness of PCB (PCB thickness minimum 1.44 mm). Total height connector is 1.50 mm max.

- Connecting with square 0.5 and diameter 0.8 mm round pins.
- ●Minimum pitch: 3.9 × 5.08 mm (Flexibility on PCB position.)



■ Specifications

Current rating: 3 A AC, DCVoltage rating: 24 V AC, DC

●Temperature range: -40°C to +105°C

(including temperature rise in applying

electrical current)

●Contact resistance: Initial/ 8 mΩ max.

After environmental tests/ 20 m Ω max.

Insulation resistance: 100 MΩ min.
Withstanding voltage: 200 VAC/minute

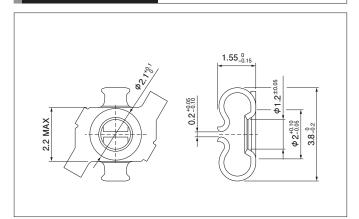
Counterpart: square 0.5 and diameter 0.8 mm round pins.

(Contact JST for other pin dimensions)

- * Compliant with ELV/RoHS.
- * Contact JST for details.

SBO2 CONNECTOR

Connector

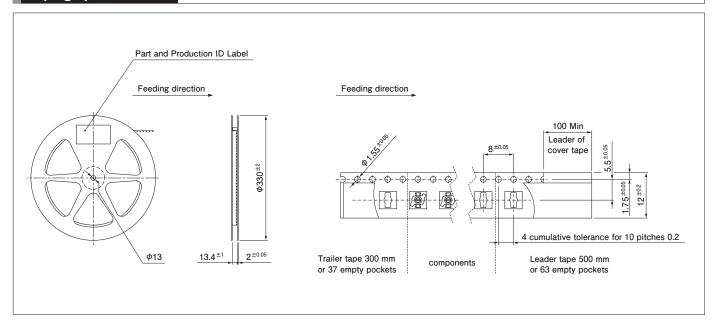


Circuits	Model No.	Q'ty/reel
Single	SSBO2-0.2SPT-M0.55-L LF	3,500
Material and Finish		

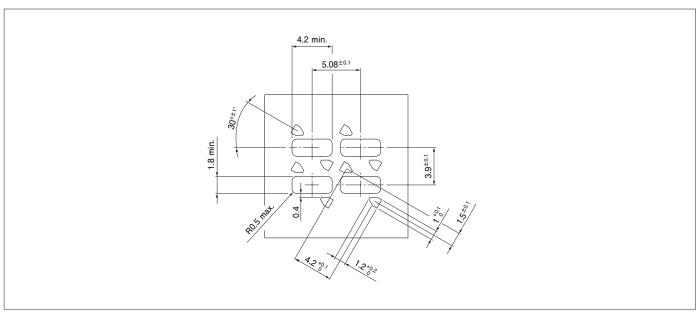
Terminal: Copper alloy, tin-plated

Note: Contact JST for details.

Taping specifications



PC board layout



Note: 1. Tolerances are non-cumulative: 0.05mm for all centers.

2. The dimensions above should serve as guideline. Contact JST for details.